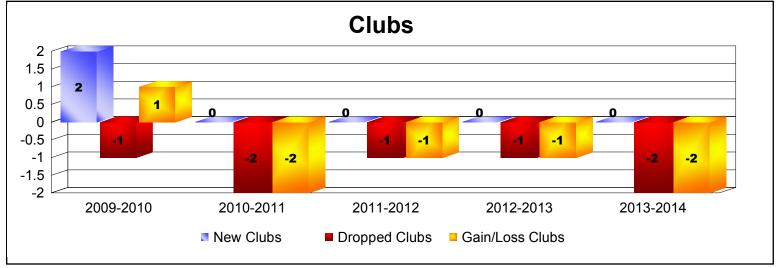
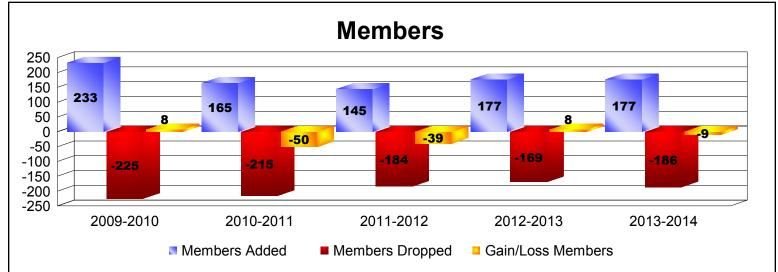
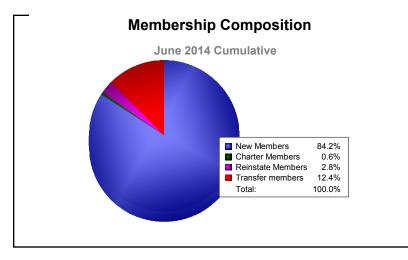
District 201V3

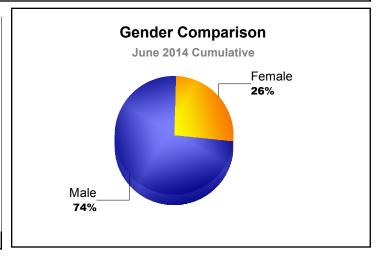
As of June 2014 Cumulative

Year	New Clubs	Dropped Clubs	Gain/ Loss Clubs	New Members	Charter Members	Reinstate Members	Transfer Members	Total Member Added	Total Members Dropped	Gain/ Loss Members
2009-2010	2	-1	1	159	44	9	21	233	-225	8
2010-2011	0	-2	-2	137	0	11	17	165	-215	-50
2011-2012	0	-1	-1	128	0	5	12	145	-184	-39
2012-2013	0	-1	-1	146	3	10	18	177	-169	8
2013-2014	0	-2	-2	149	1	5	22	177	-186	-9
Average	0	-1	-1	144	10	8	18	179	-196	-16









MBR0065 Page 1 of 1 9/2/2014 12:30:03PM